

Faculty of Economics, University of Niš, 16 October 2015

International Scientific Conference

CHALLENGES IN BUSINESS AND ECONOMICS: GROWTH, COMPETITIVENESS AND INNOVATIONS

ANALYSIS OF STATISTICAL INDICATORS OF TOURISM IN BUDVA FOR 2013-2014

Srđa Popović*

Abstract: Tourism is an economic activity or industry and the same economic facts and laws can be applied in this as in other industries. Purpose of researching tourism statistics is to supply quality data to create tourist policy, strategy for tourism development and also other needs for domestic and foreign users. This paper follows tourism statistical indicators (arrivals, overnight stays and expenditure) of domestic and foreign tourists in all types of facilities for accommodation in Budva, Montenegro for period of 2013-2014. Tourism is one of the most important industries in Montenegro. Foreign tourism accounts for the largest part of tourist flows, Montenegro is the 67 most visited country in the world and attracted approximately 1.5 million international tourist arrivals in 2014.

Key words: Montenegro, Budva, tourism, statistics, economy.

1. Introduction

From the international point of view, tourism is a product, a service or, in other words, an invisible commodity that must be exchanged or marketed in the same way as the products of other trades. On the other hand, in many respects, and taking into consideration the above discussion on the characterized tourism market of goods and services, there are several characteristics in the tourism production consumption circuit which point up further singularity when compared to other economic activities. The production of the tourism oriented products means provision of many different kinds of goods and services, provided for the tourists' consumption. They are, for example, provision of transportation services, accommodation, meals, entertainment, and the like. Though the diversity of the products falls within a vast scope of economic activities, they all share one characteristic in common: "none of the services can be stored". This "perishability" of tourism products can be observed from two angles, the production and the consumption point of view. In this paper are shown aggregated statistical data for tourism in Budva with a goal of recognizing which particular tourism elements are emphasized and how can we use them to improve the entire tourism offer in municipality in Budva.

^{*} Municipality of Budva, Budva, Montenegro UDC 338.48(497.1)

Srđa Popov

2. Data and Methods

The data used in paper is retrieved from Statistical Office of Montenegro – MONSTAT and compiled into aggregated tables by months and years for 2013 and 2014. Graphical presentation of data was done based on papers [7,8] using MS Excel software. In papers [1-6] are given different theoretical discussions and experiences for managing trends of tourist destinations. Life cycle, rural development and general models of tourism advancements are discussed in papers [9-22.]

3. Tourist Arrivals and Overnight Stays in Budva

In Table 1 are shown monthly data of tourist arrivals and overnight stays for period of 2013-2014. The number of tourists is divided into foreign and domestic visitors as well as the number of nights spent in all of the accommodation types. Total values of domestic and foreign visitors indicate that the arrivals and overnight stays are in average 10 times higher for foreign visitors.

Month	2013							
	Т	ourist arriva	ls	Tourist overnight stay				
	Foreign	Domestic	Total	Foreign	Domestic	Total		
January	2799	811	3610	8025	1952	9 977		
February	2437	718	3155	5876	2037	7913		
March	6440	983	7423	14049	1726	15775		
April	13831	1536	15367	42883	3685	46568		
May	39733	4084	43817	186502	14292	200794		
Jun	75673	7969	83642	484149	43907	528056		
July	163699	10243	173942	1014077	56277	1070354		
August	218921	24631	243552	1546194	167780	1713974		
September	115068	4269	119337	740400	22894	763294		
October	19761	1751	21512	79417	3534	82951		
November	5698	947	6645	14882	1805	16687		
December	4871	1568	6439	12570	2711	16687		
Total:	668931	59510	728441	4149024	322600	4463053		
Month	2014							
wonu			2	014				
wionui	Т	ourist arriva			ist overnight	t stay		
wonun	T Foreign	ourist arriva Domestic			ist overnight Domestic	t stay Total		
January			ls	Tour				
	Foreign	Domestic	ls Total	Tour Foreign	Domestic	Total		
January	Foreign 4149	Domestic 1474	ls Total 5623	Tour Foreign 9206	Domestic 3165	Total 12371		
January February	Foreign 4149 3219	Domestic 1474 600	ls Total 5623 3819	Tour Foreign 9206 7247	Domestic 3165 1079	Total 12371 8326		
January February March	Foreign 4149 3219 6440	Domestic 1474 600 1172	ls Total 5623 3819 7612	Tour Foreign 9206 7247 15215	Domestic 3165 1079 2118	Total 12371 8326 17333		
January February March April	Foreign 4149 3219 6440 16107	Domestic 1474 600 1172 1343	ls Total 5623 3819 7612 17450	Tour Foreign 9206 7247 15215 48371	Domestic 3165 1079 2118 2699	Total 12371 8326 17333 51070		
January February March April May	Foreign 4149 3219 6440 16107 42614 77710 170572	Domestic 1474 600 1172 1343 2677 4846 10226	ls Total 5623 3819 7612 17450 45291	Tour Foreign 9206 7247 15215 48371 181606	Domestic 3165 1079 2118 2699 7645	Total 12371 8326 17333 51070 189251		
January February March April May Jun	Foreign 4149 3219 6440 16107 42614 77710	Domestic 1474 600 1172 1343 2677 4846	ls Total 5623 3819 7612 17450 45291 82556	Tour Foreign 9206 7247 15215 48371 181606 497727	Domestic 3165 1079 2118 2699 7645 23761	Total 12371 8326 17333 51070 189251 521488		
January February March April May Jun July August September	Foreign 4149 3219 6440 16107 42614 77710 170572	Domestic 1474 600 1172 1343 2677 4846 10226	ls Total 5623 3819 7612 17450 45291 82556 180798	Tour Foreign 9206 7247 15215 48371 181606 497727 1156137	Domestic 3165 1079 2118 2699 7645 23761 62531	Total 12371 8326 17333 51070 189251 521488 1218668		
January February March April May Jun Jun July August	Foreign 4149 3219 6440 16107 42614 77710 170572 227150	Domestic 1474 600 1172 1343 2677 4846 10226 26127	s Total 5623 3819 7612 17450 45291 82556 180798 253277	Tour Foreign 9206 7247 15215 48371 181606 497727 1156137 1586778	Domestic 3165 1079 2118 2699 7645 23761 62531 176732	Total 12371 8326 17333 51070 189251 521488 1218668 1763510		
January February March April May Jun July August September October November	Foreign 4149 3219 6440 16107 42614 77710 170572 227150 118488 20326 5422	Domestic 1474 600 1172 1343 2677 4846 10226 26127 4774 1831 903	s Total 5623 3819 7612 17450 45291 82556 180798 253277 123262	Tour Foreign 9206 7247 15215 48371 181606 497727 1156137 1586778 762275	Domestic 3165 1079 2118 2699 7645 23761 62531 176732 26657 3536 1859	Total 12371 8326 17333 51070 189251 521488 1218668 1763510 788932		
January February March April May Jun July August September October	Foreign 4149 3219 6440 16107 42614 77710 170572 227150 118488 20326	Domestic 1474 600 1172 1343 2677 4846 10226 26127 4774 1831	s Total 5623 3819 7612 17450 45291 82556 180798 253277 123262 22157	Tour Foreign 9206 7247 15215 48371 181606 497727 1156137 1586778 762275 69385	Domestic 3165 1079 2118 2699 7645 23761 62531 176732 26657 3536	Total 12371 8326 17333 51070 189251 521488 1218668 1763510 788932 72921		

Table 1: Tourist arrivals and overnight stays

Graphically represented values of tourist arrivals and overnight stays by months are shown on in Figure 1 for 2013 year and Figure 2 for 2014. For both years most active period is Jun-September with a highest visitor peak in August.

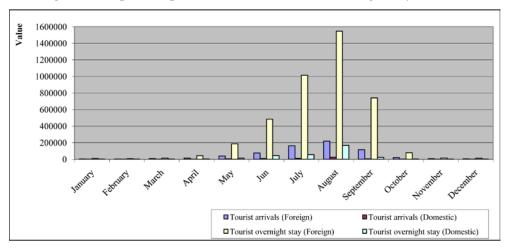
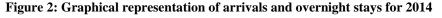
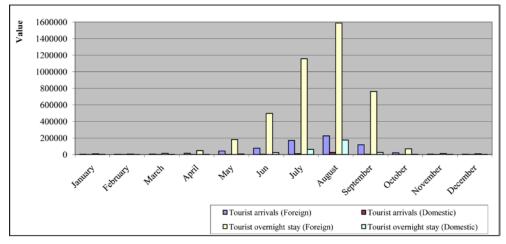


Figure 1: Graphical representation of arrivals and overnight stays for 2013





In table 2 are shown aggregated values of tourist arrivals ad overnight stays for full coverage (21 municipalities in Montenegro) and municipality of Budva. For both years can be noticed that the total number of tourists in Budva make approx. 45% of the entire visits. In 2013 the total number of tourists which arrived in Montenegro was 1.492.006 which 728.441 of them arrived in Budva, while in 2014 there was a slight increase of 1.517.376 and 754.567 respectively.

As for overnight stays the number of tourists amounted 9.411.943 in 2013 and 9.553.783 for 2014 for Montenegro which indicates that the average number of nights spent

Srđa Popović

is approx 6.5 or 7 days visits. Budva had 4.468.913 in 2013 and 4.670.126 in 2014 overnight stays. For both years can be noticed that the total number of tourists in Budva make approx. 45% of the entire visits and overnight stays. Total accommodation capacities in Budva were 163.149 beds in both hotel and private sector. Considering the amount of visitors we can safely draw a conclusion that there is a need for more accommodation units.

	Tourist arrivals			Tourist overnight stay				
2013	Foreign	Domestic	Total	Foreign	Domestic	Total		
	1324403	167603	1492006	8414215	997728	9411943		
2015	Budva			Budva				
	Foreign	Domestic	Total	Foreign	Domestic	Total		
	668931	59510	728441	4146313	322600	4468913		
	Foreign	Domestic	Total	Foreign	Domestic	Total		
	1350297	167079	1517376	8596656	957127	9553783		
2014	Budva			Budva				
	Foreign	Domestic	Total	Foreign	Domestic	Total		
	697110	57457	754567	4356139	313987	4670126		
The accommodation capacity								
No. of rooms No. of business units			Total beds					
67078	333 163149							

Table 2: Aggregated values of tourist arrivals ad overnight stays

Figure 3: Graphical representation of tourism for 2013 and 2014 year

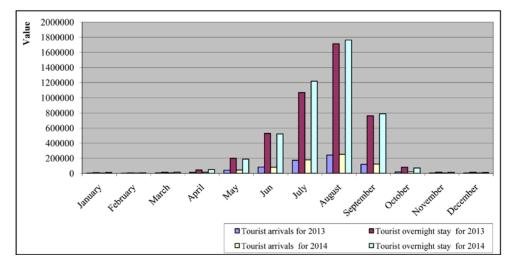


Figure 3 provides a comparative graphical representation of the monthly data for Budva from which we can clearly see that the largest number of tourists arrived in August (243.552) and July (173.942) in 2013, August (253.277) and July (180.798) in 2014 which presents, although a slight increase, an increase in Budva's popularity. Other periods of the year had significantly lower number of visitors which is understandable considering Budva is a summer time destination. Tourist arrivals has increased in 2014 compared to 2013 by 26126 visitors (or 3.59%), while tourist overnight stays increased by 198502 (or 4,44%) as presented on Figure 4.

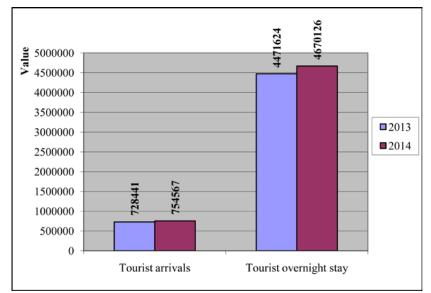


Figure 4: Graphical representation of total tourism for 2013 and 2014 year

4. Conclusion

Tourism is one of the most important industries in Montenegro. Although foreign tourism accounts for the largest part of Montenegro tourist flows, Montenegro is the 67 most visited country in the world and attracted approximately 1.5 million international tourist arrivals in 2014. Significant reduction in transportation costs and time, the simultaneous increase in travel comforts, the advent of new tourist segments and new tourist destinations have introduced profound changes to the tourism sector. These changes are also likely to threaten country's increasing trend in seaside tourism, which is one of the most important segments of the Montenegro tourism market (in the period 2013-2014 seaside destinations attract the highest portion of total internal flows in terms of overnight stays and only follows cultural heritage destinations in terms of total arrivals. Competition among seaside destinations takes place both at the national and international level and tourism firms are increasingly focused on gaining significant competitive advantages over competitors. Rejuvenation strategies are therefore developed in order to gain or retain some market power over domestic or international competitors and ultimately increase revenues. A crucial part of this complex and multifaceted strategy is the signalling of high (tourism) quality, through strong, credible, externally certified quality signals.

Srđa Popović

Literature

- 1. Agarwal, S. (1997). The resort cycle and seaside tourism: an assessment of its applicability and validity. *Tourism Management*, 18(2):65–73.
- 2. Agarwal, S. (1999). Restructuring and local economic development: implications for seaside resort regeneration in Southwest Britain. *Tourism Management*, 20(4):511–522.
- 3. Agarwal, S. (2002). Restructuring seaside tourism. Annals of Tourism Research, 29(1):25–55.
- 4. Busby, G. D. (2001). Power and politics at the seaside the development of Devon's resorts in the Twentieth Century. *Tourism Management*, 22(5):574–576.
- Capacci, S., Scorcu, A. E., & Vici, L. (2015). Seaside tourism and eco-labels: The economic impact of Blue Flags. *Tourism Management*, 47:88–96.
- 6. Cuccia, T., & Rizzo, I. (2011). Tourism seasonality in cultural destinations: Empirical evidence from Sicily. *Tourism Management*, *32*(3):589–595.
- Dašić, P. (2012) Application of polynomial regression models for approximation of time series. *Journal of Economic and Management Based on New Technologies* (*JEMoNT*), 1(2):81-160.
- Dašić, P.; Stojanović V. & Trnavac D. (2013) Analiza ekonomskih pokazatelja spoljne trgovine Republike Srpske za period 2001-2012. Plenarno predavanje i rad po pozivu. In: *Proceedings 1st national conference with international participation "Menadžment, sport i turizam" (MASTA-2013)*; Banja Luka, Republika Srpska, Bosna i Hercegovina; 20-21 decembar 2013, pp. 11-30. ISBN 978-99955-795-0-0.
- 9. Dowling, R. K. (2004). Tourism and recreation. *Tourism Management*, 25(5):642–643.
- 10. Hughes, H. L. (1991). Holidays and the economically disadvantaged. *Tourism Management*, 12(3):193–196.
- Kozak, M., & Martin, D. (2012). Tourism life cycle and sustainability analysis: Profitfocused strategies for mature destinations. *Tourism Management*, 33(1):188–194.
- 12. Li, L. (2009). Tourism and Entrepreneurship. Tourism and Entrepreneurship. Elsevier. pp. 9-32.
- 13. Mason, P. (2003). Tourism Impacts, Planning and Management. Tourism Impacts, Planning and Management. Elsevier.
- 14. Phillips, M. R., & Jones, A. L. (2006). Erosion and tourism infrastructure in the coastal zone: Problems, consequences and management. *Tourism Management*, 27(3):517–524.
- 15. Pina, I. P. A., & Delfa, M. T. D. (2005). Rural tourism demand by type of accommodation. *Tourism Management*, 26(6):951–959.
- 16. Prideaux, B. (2009). Resort Destinations. Resort Destinations. Elsevier. pp. 171-199
- Sanagustín Fons, M. V., Fierro, J. A. M., & Patiño, M.G.Y. (2011). Rural tourism: A sustainable alternative. *Applied Energy*, 88(2):551–557.
- Sedmak, G., & Mihalič, T. (2008). Authenticity in mature seaside resorts. Annals of Tourism Research, 35(4):1007–1031.
- 19. Smith, R. A. (1991). Beach resorts: A model of development evolution. *Landscape* and Urban Planning, 21(3):189–210.
- Stallibrass, C. (1980). Seaside resorts and the holiday accommodation industry: A case study of scarborough. *Progress in Planning*, 13:103–174.
- 21. Timothy, D. J., & Teye, V. B. (2009). *Tourism and the Lodging Sector. Tourism and the Lodging Sector*. Elsevier. pp. 1-9.
- 22. Yang, Y., & Fik, T. (2014). Spatial effects in regional tourism growth. Annals of Tourism Research, 46:144–162.